

2RU Flush Mount Panels

Sumitomo Electric Lightwave's 2RU Flush Mount Panels is intended to provide a cost-effective and straightforward solution for network patching and cross-connects. This panel utilizes LGX interconnect panels/bulkheads or cassettes to connect between pre-terminated cables, assemblies, or jumpers at the rear, and patch cords or jumpers at the front. A cable management bar can be added at the back to secure the assemblies that feed from the rear side of the faceplate.



BENEFITS -

- Easy ability to keep track of ports
- Applicable for limited space
- Efficient and provides small-scale footprint
- · Help to manage connectivity cordage
- Compatible with LGX components, such as PrecisionFlex® FOX Splice Cassettes, PrecisionFlex® LGX MPO Cassettes, and Interconnect Panels (Bulkheads)

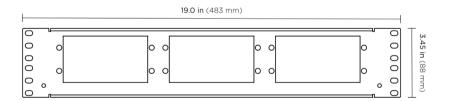
FEATURES -

- Accommodate up to six LGX Interconnect panels (Bulkheads) or six LGX Cassettes (up to 144 LC ports or 72 SC ports)
- Compact Design
- Mounts in 19-in rack

QUICK SPECS .	
LC PORT CAPACITY	144
RACK UNIT	2RU
LGX ADAPTER PANELS	6
MODULE TYPE	LGX

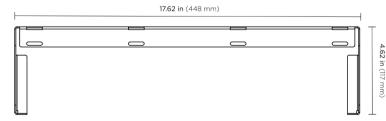
DRAWING -

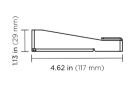
Faceplate





Cable Management Bar





To learn more information visit www.SumitomoElectricLightwave.com



SPECIFICATIONS

PRODUCT CLASSIFICATION	
Product Family	Data Center Solutions
Product Brand/Series	2RU Flush Mount Panels
Product Type	Fiber Patch Panels
Regional Availability	North America

MATERIAL SPECIFICATION	
Material Type	Steel
Material Finish	Powder Coat
Color	Black

KEY SPECIFICATIONS	
Application	Network Patching and Cross Connects
Rack Unit	2RU
Rack Type	19 in
Module Type	LGX
Capacity	Up to 6 LGX Interconnect Panels/Bulkheads or 6 LGX Cassettes: Up to 144 LC Ports or 72 SC Ports
Cable Management Access	Front: Patch Cords or Jumpers Rear: Pre-terminated Cables, Assemblies, or Jumpers
Faceplate Dimensions	19.0 x 3.45 x 0.5 in (483 x 88 x 13 mm)
Cable Management Bar Dimensions	17.62 x 4.62 x 1.13 in (448 x 117 x 29 mm)

KITTING COMPONENTS

COMPONENTS	FT02FMFP-6LGX-INTERCONNECT	FT02FMFP-6LGX-FACEPLATE	FT02FMFP-6LGX-REARFRAME
Faceplate	1	1	1
Cable Management Bar	1	_	_
7-in (177.8 mm) Velcro Cut from 30-ft (9.1 m) Long Roll	4	_	4
12-24 Rack Mount Screws	6	6	_
10-31 Thin Nyloc Nut 18-8 SS	2	2	_

ORDERING INFORMATION

Instructions: Choose between the following options:

- 1. Panel Assembly: Choose from two configurations (LGX Interconnect Panels/Bulkheads or LGX Cassettes) tailored to meet specific installation and cable management needs.
- 2. Customize your own 2RU Flush Mount Panels: Purchase the faceplate and rear frame according to the required adapters (LGX Interconnect Panels/Bulkheads or LGX Cassettes).

PART NUMBER	DESCRIPTION	ADAPTER	PANEL CAP.			
	ASSEMBLED					
FT02FMFP-6LGX- INTERCONNECT	Fiber Patch Panel, Flush Mount, 2RU LGX Interconnect Panels/Bulkheads Panel Assembly; Includes Cable Management Frame.	LGX Interconnect Panels (Bulkheads)	6			
FT02FMFP-6LGX- CASSETTES	Fiber Patch Panel, Flush Mount, 2RU LGX Cassettes Panel Assembly; Includes Cable Management Frame.	LGX Cassettes	6			
UNASSEMBLED						
FT02FMFP-6LGX- FACEPLATE	Fiber Patch Panel, Flush Mount, 2RU Faceplate Only, for LGX Interconnect Panels/Bulkheads only; For use with FT02FMFP-6LGX-REARFRAME.	LGX Interconnect Panels (Bulkheads)	6			
FT02FMFP-6LGX- REARFRAME	Fiber Patch Panel, Flush Mount, 2RU Rear Frame with Faceplate Attachment Hardware, for LGX Interconnect Panels/Bulkheads only; Rear Frame Only. For use with FT02FMFP-6LGX-FACEPLATE.	LGX Interconnect Panels (Bulkheads)	6			
FT02FMFP-6LGX- REARFRAME-CASSETTE	Fiber Patch Panel, Flush Mount, 2RU Rear Frame with Faceplate Attachment Hardware, for use with LGX Cassettes only; Rear Frame Only. For use with FT02FMFP-6LGX-FACEPLATE.	LGX Cassettes	6			